
Low Cost Conservative Models



Monthly Performance Report

As of 31/07/2025



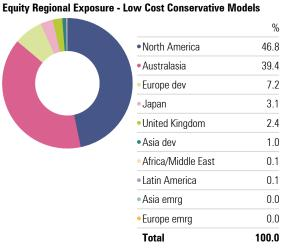
	Risk Profile	ICR		
0	Conservative	0.19%		
3	Inception Date	Investment Horizon		
3	1st March 2019	3 Years		

Investment Objective

This suits investors with a minimum three-year timeframe or those who seek a diversified portfolio of interest bearing and growth asset classes, with an emphasis on interest bearing assets. This portfolio also suits investors seeking a lower level of investment value volatility, and therefore willing to accept lower potential investment performance, hence the 70 percent exposure to defensive assets (cash and fixed interest).

Investment Strategy

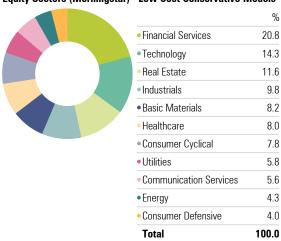
A low cost diversified portfolio of securities with an average exposure of 30% to growth assets and around 70% to defensive assets. The portfolio is designed for investors seeking relatively stable returns over the medium term with the potential for some long-term capital growth.



Returns As of Date: 31/07/2025 7.5 Low Cost Conservative Models 6.8 ■G30 Centrepoint Composite Benchmark 6.0 5.3 ■Australia Fund Multisector Moderate 4.5 3.8 3.0 2.3 1.5 0.8 0.0 3 Months 6 Months As of Date: 31/07/2025

	1 Month	3 Months	6 months	1 Year	3 Year	Inception
Low Cost Conservative Models	0.80	3.33	2.94	6.94	5.99	31.43
G30 Centrepoint Composite Benchmark	0.64	3.23	3.58	7.34	5.72	29.39
Australia Fund Multisector Moderate	0.72	3.10	2.97	6.46	5.55	27.89

Equity Sectors (Morningstar) - Low Cost Conservative Models



Top Holdings

Portfolio Date: 31/07/2025						
	Asset Class	Target Weight				
BetaShares Aus High Interest Cash ETF	Cash	18%				
iShares Global Bond Index	International Bonds	15%				
iShares Australian Bond Index	Australian Bonds	15%				
BetaShares Aus Bank Sr Fltng Rt Bd ETF	Australian Bonds	11%				
Vanguard International Shares Index	International Shares	11%				
Vanguard International Crdt Secs Idx Hdg	International Bonds	9%				
iShares Australian Equity Index	Australian Shares	5%				
iShares Core S&P/ASX 200 ETF	Australian Shares	5.5%				
iShares Hedged International Equity Idx	International Shares	3.5%				
VanEck FTSE Glbl Infras(AUD Hdg)ETF	Global Infrastructure	_				
RBA Cash Rate Target	Cash	2%				
Vanguard International Prpty Secs IdxHdg	Global REITs	5%				

Learn region Services Pry List (14/18) 20 tiles 40x A/49 (1, Centrepoint) This entered min a commercial analysement with Minimigistar (Assistation 84) (1, Alex Mos. (1, Alex Mos.) (Alex Mos.) (Alex